
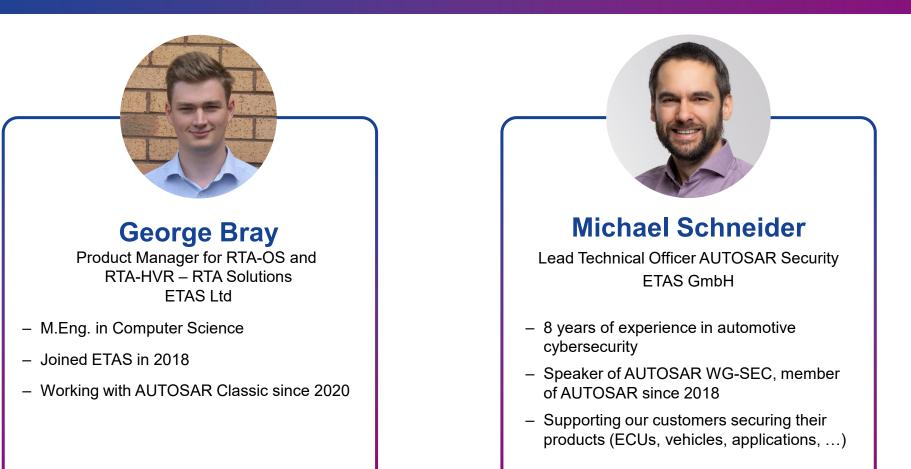


Securing your software on micro-controllers with **AUTOSAR** and beyond



Our heart beats embedded.

Securing your software on micro-controllers with AUTOSAR and beyond Your speakers



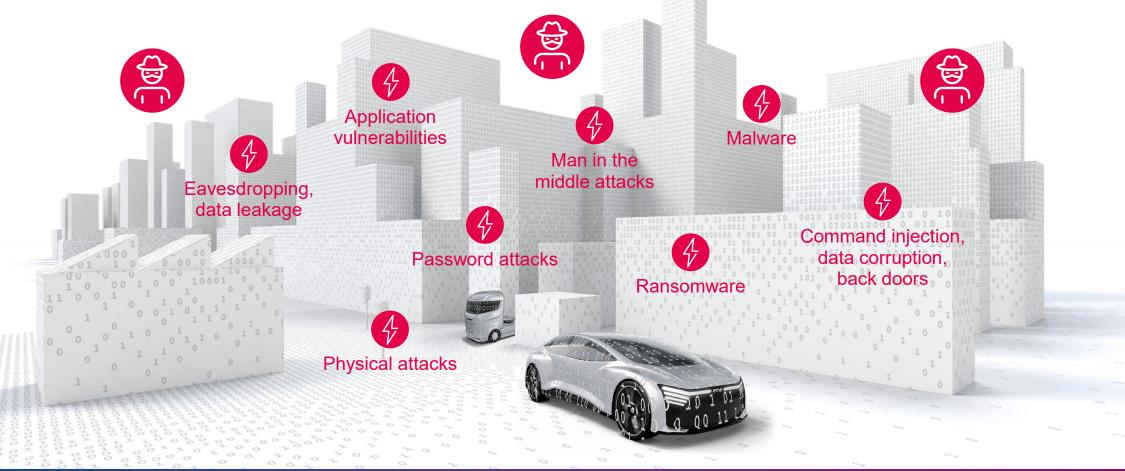




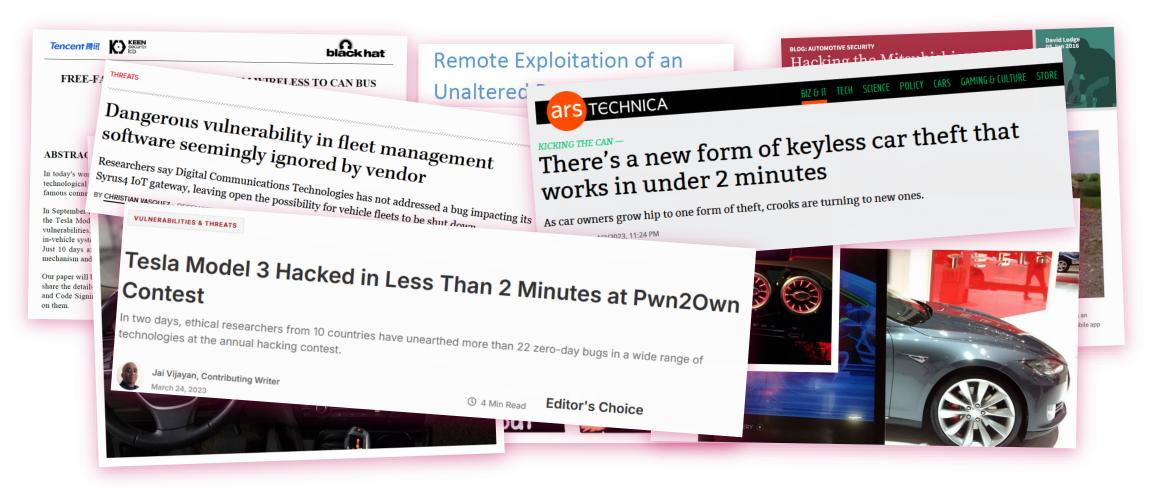


Cybersecurity challenges

Cybersecurity risks: The evil is always there and everywhere



High complexity and connectivity are increasing the attack surface. All connected endpoints and critical infrastructure of the ecosystem need to be protected.



etas

Regulatory landscape

Cybersecurity mandated by regulation to get vehicle type approval

– UNECE R155: Europe, Japan, ...

- GB 44495: China

Other regions rely on $\ensuremath{\textbf{cybersecurity guidelines}}$

- NHTSA Cybersecurity best practices: USA

Upcoming regulation:

EU Cybersecurity Resilience Act (CRA)

- Covers vehicles that are out-of-scope of UN R 155
- Applicable to two-wheelers, agricultural machines, off-road vehicles, …



etas

Example attack: Toyota headlights attack



Toyota RAV4 2021 - stolen in less than two minutes

Training Centre Raya London 192 subscribers Take away #1

Secure your critical in-vehicle communication



Toyota Rav 4 can be stolen in less than two minutes

- 1. Pull back bumper to access headlight
- 2. Connect CAN injection device to CAN bus
- 3. Activate CAN injection device to unlock vehicle

How does the attack work?

- CAN injection device impersonates smart key receiver
- CAN injection device sends message "Key validated, unlock immobilizer" on CAN bus

Why does the attack work?

- Critical messages not authenticated
- Very little effort to impersonate smart key receiver



AUTOSAR can help!

8

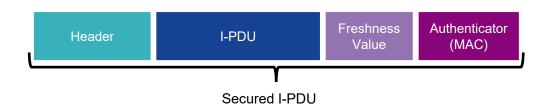
Security in automotive AUTOSAR

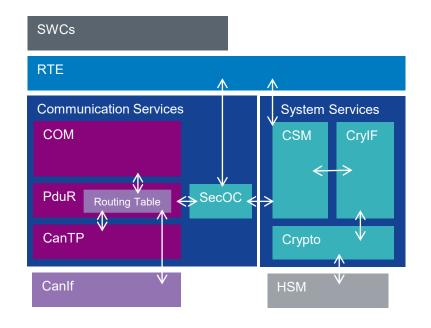


etas

SecOC – Secure Onboard Communication

- **SecOC** provides security through authentication of PDUs.
- Generally, the authenticator contains a Message Authentication Code (MAC).
- Default AUTOSAR security profiles can select the algorithm.
- A freshness value is calculated in order to protect against replay attacks.
- The PDU Router (PduR) seamlessly routes I-PDU to and from SecOC without any specific configuration of the upper layer module.







Another real-world example

Security researchers manage to **extract SecOC keys** by

- Reverse engineering of the firmware to understand it
- Exploit flaws in UDS secure access to execute attacker 2. code on the ECU
- 3. Use code execution to extract SecOC keys

SecOC keys are stored in plaintext on the ECU

Why was the attack successful?

High initial effort, but attack is quick and can be repeated easily → SecOC hacking device possible

from unauthorized access Extracting Secure Onboard Communication (SecOC) keys from a 2021 Toyota RAV4 Prime Author: Willem Melching Mar 2, 2024 SecOC) is a new standard by AUTOSAR to add a obiclo's CAN buy Symmetric keys for authentication, stored in plaintext in the firmware image


Take away #2

Secure your secret keys

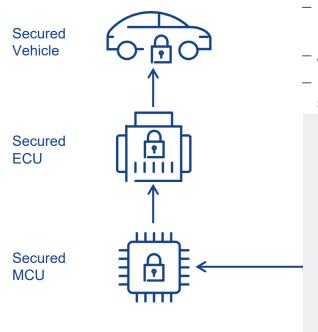
etas

How the Hardware Security Module Enables SecOC

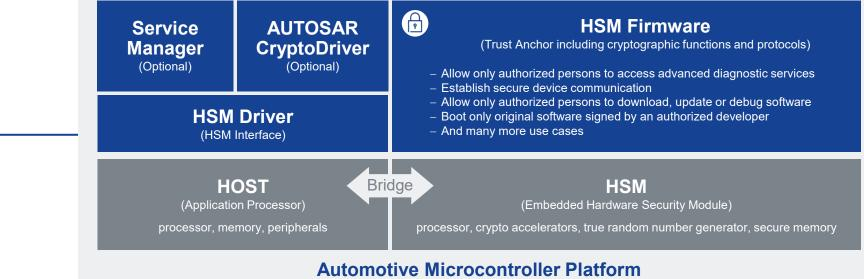




The role of the Hardware Security Module - CycurHSM

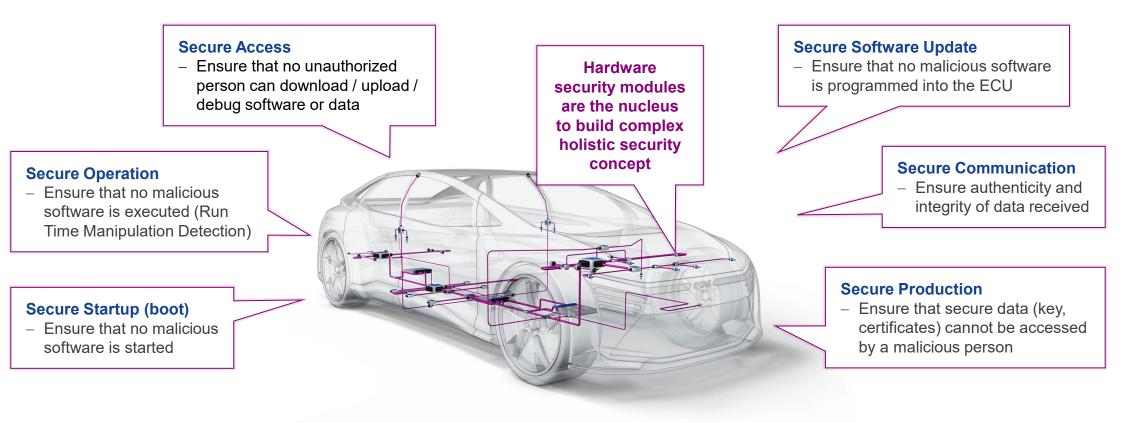


- ESCRYPT CycurHSM is a software stack for the embedded Hardware Security Module of a Microcontroller.
- As a trust anchor it offers cryptographic protocols and algorithms to the application.
- ESCRYPT CycurHSM helps to easily fulfill complex OEM security requirements while ensuring a smooth integration into the overall system architecture.



There's more than that

Holistic security covers more than what we can show today...





There's more than that

Keeping the ECU secure on the road

Security is not finished when the SOP is reached – the vehicle needs to stay secure also when it is on the road!

Intrusion Detection System

- Monitors ECU resources (e.g. communication) and raises Security Events in the case of suspicious events
- After an analysis by security experts, the OEM can decide how to react to the attack

Secure Firmware update over the air (FOTA)

- Fix bugs and security vulnerabilities by updating the ECUs firmware remotely
- A special flashbootloader verifies the signature of the update package before safely updating the ECU



Wrap-Up What is required to build a secure ECU?

What is required to build a secure ECU?



Design phase

Security concept

- Analyse security needs: requirements, TARA,
- Define security controls for the ECU

can support

Hardware security

- Define requirements on secure hardware
- Select solution that fulfills. ETAS the needs

Implementation phase

Leverage AUTOSAR

- Use off-the-shelf components to
- fix security holes
- Get support for correct configuration



Enhance expertise in team

- Trainings on AUTOSAR
 - & Security



Test your implementation

- Code review, penetration test
- Tool-supported testing (fuzzing) ETAS

Post-production phase

Monitor the vehicle

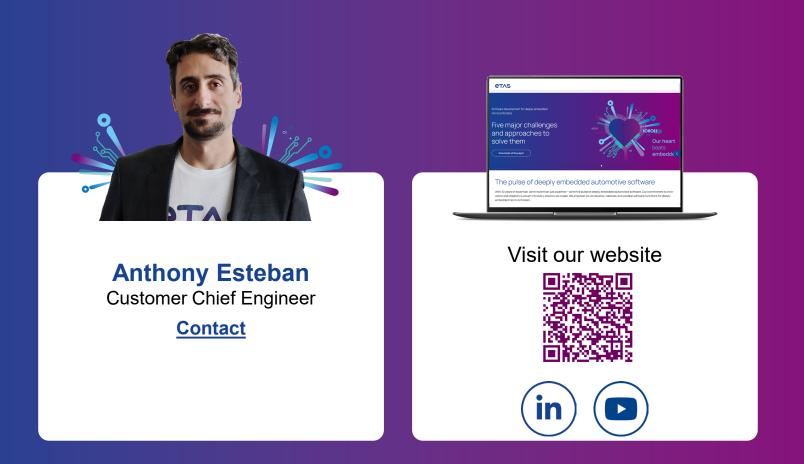
- Detect attacks on your ECU
- AUTOSAR building blocks cap can support support

Keep ECU up-to-date

 Fix security flaws by providing. FTAS software over-the-air can support!

Contact us to discuss your needs









Upcoming webinars:

October 29

Mastering fuzz testing: How ETAS and Keysight empower the automotive industry to overcome cybersecurity challenges amid regulatory compliance – more information

November 6

Measurement, calibration & validation for any vehicle at its best – more information

November 26 **Opportunities and limits of virtual testing** – <u>more</u> <u>information</u>

December 10

Ask the expert: Bring your ECU software development process problem and we discuss – more information



Thank you!